Avoid Plagiarism Through Proper Referencing



The Mona Information Literacy Unit
© May 2011

Thesis Guide: A Guide for the Preparation of Thesis and Research Papers

• "A fundamental rule of good scholarship is that the basic research be reliable and correct and that all sources be acknowledged."

(11)

Thinking it through



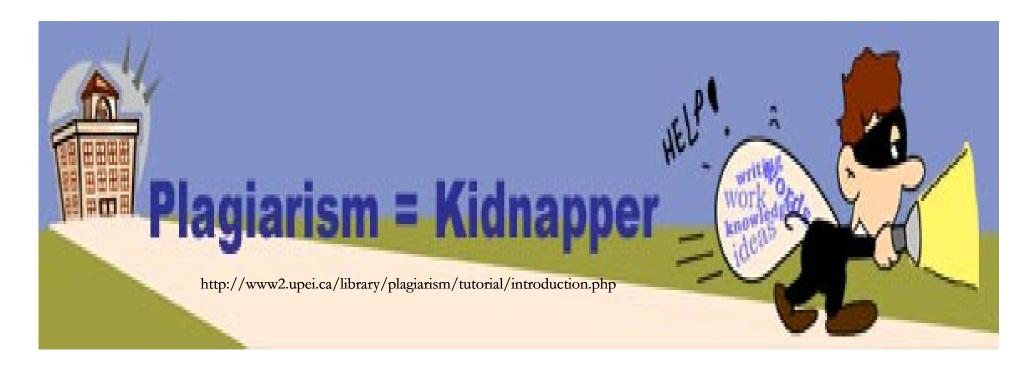
- Do you have a clear definition of plagiarism?
- Do you understand *why* plagiarism is unacceptable?
- Do you know that the UWI has a policy on plagiarism?
- Do you understand the *benefits* of proper citation and of challenging yourself to engage with sources?
- Do you know the recommended style manual for your department?

Learning Outcomes

At the end of this presentation you should be able to:

- define the term 'plagiarism'
- describe the various ways individuals may plagiarize
- discuss the reasons why students plagiarize
- outline the various ways plagiarism may be detected
- explain how plagiarism may be avoided
- demonstrate how to avoid plagiarism

'Kidnapping' Intellectual Property



Plagiarism comes from a Latin verb "plagiarius" which means "to kidnap." It therefore means that if someone plagiarizes, whether intentionally or unintentionally, he or she is kidnapping and stealing the work of someone else.

Plagiarism-University of the West Indies

"Plagiarism is defined as the unacknowledged use of the words, ideas or creations of another. The principal categories of unacknowledged use are unacknowledged quotation, which is failure to credit quotations of another person's spoken or written words; and unattributed borrowing, which is failure to credit another person's ideas, opinions, theories, graphs or diagrams. Unattributed borrowing also includes the failure to credit another person's work when paraphrasing from that work."

Office of the Board for Undergraduate Studies. Undergraduate Student Anti-Plagiarism Policy. April 2010.

Plagiarism - University of the West Indies (click on this link)

"Cosmetic paraphrasing is also plagiarism. This can occur when an acknowledgement is made but the words are so close to the original that what is deemed to have been paraphrased is, in fact, a modified quote. A more technical form of plagiarism is wrongly attributed borrowing, where one does not acknowledge the work from which one obtained an idea, but quotes, instead, from the original source, which may well convey a broader research effort than what actually took place."

Office of the Board for Undergraduate Studies. Undergraduate Student Anti-Plagiarism Policy. April 2010.

Plagiarism is NOT tolerated at UWI

- FACULTY OF SOCIAL SCIENCES
 - Weekend Degree Programmes Student Handbook 2010/11
 - UNDERGRADUATE STUDENT HANDBOOK ACADEMIC
 YEAR 2009/2010. "Presenting and documenting material in Course
 Essays"- Dr. L. Stirton (page 157)
- Open Campus-Quality Assurance Unit
- OBUS Documents. Undergraduate Student Anti-Plagiarism Policy
- School for Graduate Studies and Research Information Portal

Examples

- Cutting and pasting blocks of information from the Internet to create a patchwork paper
- Submitting another person's paper as one's own
- Purchasing/downloading a paper or copying an article and submitting it as one's own
- Using images/data without acknowledgement
- Using information gained from an interview (in person, by e-mail or telephone) without stating the source
- "In an assignment where there was collaborative preparatory work, submitting substantially the same final version of any material as another student." http://www.international.mq.edu.au/oneworld/currentstudents/glossary
- Resubmitting a paper written for one course in another course without permission
- Quoting without quotation marks and/or citation
- Summarizing another person's work/findings without citing the source
- Re-using too many of the words and phrases from the original source; substituting synonyms but copying sentence structure/order of argument

Why do students plagiarize?

- Lack of knowledge about plagiarism
- Poor note-taking -- cryptomnesia (Harris, 2001, p. 11)
- Over-reliance on others' ideas
- Lack of confidence about one's own writing skills
- Laziness
- Lack of penalties
- Stress

Detecting Plagiarism

- Obvious Clues: Lack of consistency copy and paste papers,
 lack of seamlessness in flow and logic of argument (Harris, Ch. 4)
- Subtle Clues: Variation in style and diction; writing style may change from section to section, may be too sophisticated for the writer or lack currency (Harris, Ch. 4)
- Online Resources: Use several search engines for broad coverage as well as the following websites

Essaycrawler http://www.essaycrawler.com

Essayfinder http://www.essayfinder.com

Findsame http://www.findsame.com

Duplichecker <u>http://www.duplichecker.com</u> – free software that

allows you to enter text in a large search box

Turnitin: software used at UWI - has a database of papers

Is this plagiarism?

You find on the web



Image taken from http://www.reggaemovement.com/reggaeartists/images/ivibes/I-Vibes%20Crew.jpg

Yes. You must state the source of images and other media as well as text.

You use

Class Assignment

The significance of Reggae Music to world music is as yet unrecognized and Discuss

Name: Joe Brown

ID: 204444444

Course: MU10A

Is this plagiarism?

You read:-

Some students create a paper by taking a paragraph here and a paragraph there and pasting them all together into an essay. These "assembly-kit" papers are often betrayed by wide variations in tone, diction and style.

Yes! Even though you have cited the author, it appears as though only the last sentence is attributed to him. You need to make it clear that the first sentence is also the author's idea.

You write:-

Some students write their essays by taking different paragraphs from various books and assembling them in their papers. "These 'assembly-kit' papers are often betrayed by wide variations in tone, diction and style." (Harris, 16)

Based on: Harris, R. **The Plagiarism Handbook**. Los Angeles: Pyrczak Publishing, 2001.

Avoid Plagiarism: Cite Your Sources

Create links to the original sources consulted

in the **body** of your paper:

in-text citation

at the **end** of your paper in a list of all the works cited:

Bibliography/References/Works Cited.

Avoid Plagiarism Use In-Text Citation "Mark the Boundaries"

- 1. Introduction/lead-in
- 2. summary/quotation
- 3. notation

Example:

Fletcher also noted that "distance learning programs are offered by two-thirds of colleges and universities, and the percentage of institutions offering accredited degrees through distance learning has increased to about 55%" (2004, p. 2).

Fletcher, G. (2004). The Future of e-learning. *THE Journal*, 32(2), 2–3. Retrieved July 23, 2008, from http://www.thejournal.com/articles/16899 [placed at the end of paper]

Avoid Plagiarism Use In-Text Citation

Quote and cite

"Quotations must be identical to the original, using a narrow segment of the source. They must match the source document word for word and must be attributed to the original author."

http://owl.english.purdue.edu/owl/resource/589/1/

Paraphrase and cite

"Paraphrasing is re-writing another writer's words or ideas in your own words without altering the meaning. The paraphrase is about the same length as the original since the purpose is to rephrase without leaving out anything, and not to shorten".

http://www.word-mart.com/html/paraphrasing versus summarizin.html

Summarize and cite

"Summarizing, on the other hand, is putting down the main ideas of someone else's work in your own words. A summary is always shorter than the original since the idea is to include only the main points of the original work and to leave out the irrelevant. A summary is usually about one-third the size of the original".

http://www.word-mart.com/html/paraphrasing versus summarizin.html

Avoid Plagiarism: Take Accurate Notes

Good note-taking means you

- take accurate notes which may include the spelling and grammatical errors of authors
- indicate sources used by writing down the bibliographic elements including page references when you start the note-taking
- indicate in in your notes where you have a quote, a paraphrase or a summary of the information.

Remember Citation IS Required!

The following information must be cited in your assignment:

- others' theories, opinions
- others' artistic works -- photographs, drawings, images, performances, etc
- others' research
- facts/data/statistics from other sources

Remember Citation is NOT Required!

FOR

- information that is common knowledge; that is, common sense observations or generally accepted facts.
- your own conclusions, observations or thoughts on a subject.

Benefits of Citing

- "Citing sources strengthens your paper"
 Show you've researched widely and know about the major ideas in the field. Quote and cite to support arguments or present counter arguments
- "Citing sources shows respect for intellectual property"
 Give due honour to others' creative output.
- "Citing is a service to the reader"
 Set down accurate signposts for readers to trace your sources

(Harris, 2001, p. 35-6)

SOURCE: State University of New York at Stony Brook <u>Writing Assignment Sourcebook</u> http://www.sinc.sunysb.edu/Class/sourcebk/frost3sumframe.html

EXERCISE 1: From Michael Ventura's "The Tools of an Animal":

Different tools shape words differently, the way different tools build furniture and shoes differently.... Pen and paper are slow and messy, of course. Modernity loves speed and claims to hate mess. But speed is only a value when it's useful, and it isn't always useful. Slowness can be useful too. Using an instrument that doesn't let you go too fast can make you pause where you might not have, and a pause at the right time can change or even save your life, not to mention your work.

From a student's essay:

Most writers have come to depend on computers, and they can't imagine writing a paper without one. But, in an essay titled "The Tools of an Animal," Michael Ventura reminds us that sometimes computers aren't the right tool for a writer's task, sometimes using an instrument that doesn't let you go too fast can make you pause at a crucial point--and this pause may save your work from failure (5).

_		•		. 1			-	•	•	•	. 1		•	. 4		1	. •				
												The Inc					•	•			
					11/11	F 1	c				1 11	/T1 T	1		****	1 .	1 0		.1 47	20.4	_
W	_ "1-	a C	ited	1																	

Explain why there is or is not plagiarism in the passage from the student's essay.

There is plagiarism in the passage because the student borrows Ventura's exact words without using quotation marks.

SOURCE: State University of New York at Stony Brook *Writing Assignment Sourcebook* http://www.sinc.sunysb.edu/Class/sourcebk/frost3sumframe.html

EXERCISE 2: From William Zinsser's On Writing Well:

Good writing has an aliveness that keeps the reader reading from one paragraph to the next, and it's not a question of gimmicks to "personalize" the author. It's a question of using the English language in a way that will achieve the greatest strength and the least clutter.

From a student's essay:

An important quality of good writing is "aliveness" (Zinsser 6). To achieve aliveness, a writer must avoid gimmicks and instead use the English language to achieve great strength and a minimal amount of clutter.

Works Cited

Zinsser, William. On Writing Well. An Informal Guide to Writing Nonfiction. 3rd. ed. New York: Harper, 1985.

Explain why there is or is not plagiarism in the passage from the student's essay.

There is plagiarism because the student's second sentence paraphrases from Zinsser without proper documentation. The student's paraphrase also borrows too closely from the original.

SOURCE: State University of New York at Stony Brook *Writing Assignment Sourcebook* http://www.sinc.sunysb.edu/Class/sourcebk/frost3sumframe.html

EXERCISE 3: From James L. Kinneavy, William McCleary, and Neil Nakadate's Writing in the Liberal Arts Tradition:

The goal of learning to write "in the liberal arts tradition" is the well-rounded writer-- a person with training and experience in a range of writing tasks, from term papers to poems and stories.

From a student's essay:

The authors of Writing in the Liberal Arts Tradition believe that "the goal of learning to write 'in the liberal arts tradition' is the well-rounded writer". A well-rounded writer, they explain, is one with training and practice in a variety of writing tasks (xiii).

Works Cited
Kinneavy, James L., William J. McCleary, and Neil Nakadate. Writing in the Liberal Arts
Tradition: A Rhetoric with Readings. New York: Harper, 1985.

Explain why there is or is not plagiarism in the passage from the student's essay.

There is no plagiarism in this passage. The student's paraphrase in the second sentence is appropriately attributed and referenced.

SOURCE: State University of New York at Stony Brook *Writing Assignment Sourcebook* http://www.sinc.sunysb.edu/Class/sourcebk/frost3sumframe.html

EXERCISE 4: From Edward Abbey's "Come on In":

The canyon country of southern Utah and northern Arizona is something special. Something else. Something strange, marvelous, full of wonders. So far as I know there is no other region on earth much like it, or even remotely like it. Nowhere else have we had this lucky combination of vast sedimentary rock formations exposed to a desert climate, of a great plateau carved by major rivers--the Green, the San Juan, the Colorado-into such a wonderland of form and color.

From a student's essay:

In a short essay titled "Come on In," Edward Abbey introduces his readers to the wonders of the canyon country in the American Southwest. This area has a fortunate combination of extensive sedimentary rocks exposed to a desert environment and a great plateau shaped by important rivers. For Abbey, it is "a wonderland of form and color" (3).

Works Cited
Abbey, Edward. "Come on In." Plateau 49.1 (1976): 3-5.

Explain why there is or is not plagiarism in the passage from the student's essay.

There is plagiarism because the student's second sentence borrows from the source but does not acknowledge the borrowing with documentation or attribution. The student's paraphrase in this sentence is also too close to the original. She should use her own sentence structure.

(Click on this link)



UTS: UNIVERSITY OF TECHNOLOGY SYDNEY



PLAGIARISM QUIZ

Home

What is plagiarism?

Using what you read

Referencing

FAQs

Tutorials

Plagiarism Quiz

Plagiarism Quiz

The Plagiarism Quiz consists of 20 questions. These questions enable you to review your understanding of how you can avoid plagiarism in your academic writing.

To start the Plagiarism Quiz, click here.

AVOIDING PLAGIARISM


© Copyright UTS (CRICOS Provider No: 00099F) 13 May 2009 5:04 PM
The site is authorised by Director, the ELSSA Centre - Send comments to Site Co-ordinator
Disclaimer | Privacy Statement | UTS homepage

Recommended Style Manuals Appendix IX, (Thesis Guide 36-37, 1998)

Faculty	Recommended Styles	Editions				
Agriculture	Chicago	16 th ed. 2010				
Engineering	Chicago	16 th ed. 2010				
Humanities and Education	MLA; APA; Turabian	7 th ed., 2009; 6 th ., 2010; 7 th ed. 2007 respectively				
Law*	Chicago; Bluebook; Columbia Law Review; The University of Pennsylvania Law Review; Yale Law Review	Latest editions				
Medical Sciences	International Committee of Medical Journal Editors/Vancouver; APA; The Oxford Dictionary for Scientific Writers and Editors	Latest editions				
Pure and Applied Sciences	Chicago; ACS; AIP	Latest editions				
* Presently uses Oxford Standard Citation of Legal Authorities (OSCOLA)	Chicago	16 th ed. (A – Notes & Bibliography)&(B- In-text and References)				

Use Information Responsibly!

- Use the recommended citation style for your faculty or department!
- Know the essential elements that make up a citation!
- Know where to locate these in your sources [book, journal articles, websites]!
- Know where to place the punctuations in each citation!
- Know the term used for the list of citations placed at the end of your paper [Bibliography/ References/Works Cited]




Citation Websites



- American Chemical Society (ACS)
- American Institute of Physics (AIP)
- American Psychological Association (APA)
- The Chicago Manual of Style Online
- Modern Language Association (MLA)
- Online Writing Lab APA
- Online Writing Lab MLA
- International Committee of Medical Journal Editors (Vancouver)





Summary

Can you?

- define the term 'plagiarism'
- describe the various ways individuals may plagiarize
- discuss the reasons why students plagiarize
- outline the various ways plagiarism may be detected
- explain how plagiarism may be avoided
- demonstrate how to avoid plagiarism



UWI Mona Library Mona Information Literacy Unit (MILU)

provides:

- Information Literacy Training sessions on using the Library's resources [catalogue, databases, Internet] or referencing techniques -- on request
- links to online resources via the Library's website.
 Check our website!
- one-on-one consultation with liaison librarians
 [there is a liaison librarian attached to your department]



THE UNIVERSITY OF THE WEST INDIES at Mona, Jamaica

Mona Information Literacy Unit

University of the West Indies Mona, Kingston 7
Jamaica

E-mail: karlene.robinson@uwimona.edu.jm

Tel:(876) 970-6618 ext. 3618

Credits

"Plagiarism: 'Kidnapping' intellectual property " Powerpoint -- prepared by C. Kean, 2007: amended V E George 2008

"Plagiarism: What is it and what to do about it"? Powerpoint -prepared for an IDU workshop Nov 5 2008 by VE George;
updated VE George and K Robinson 2010.

'How to Avoid Plagiarism Through Proper Citation'. Powerpoint -- prepared for a postgraduate seminar December 2010 by K. Robinson