





### **Knowledge for Resilience**

How do Jamaicans view climate change, and what are they doing about it?

By Livingston A. White, Ph.D.

Friday February 21, 2014



## 2012 KAP Study

#### Quantitative

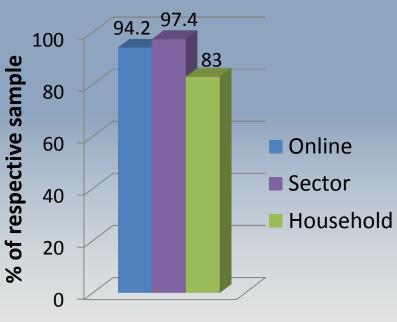
- Three quantitative surveys
  - A national household survey:
     1484 respondents
  - An online survey using same instrument from the household survey: 503 respondents
  - A survey among 276
     organizations from particular
     sectors: agriculture, built
     environment and human
     settlements, energy, health,
     water, and tourism.

### **Qualitative**

- 10 focus groups
  - Six sector groups
  - Four community groups

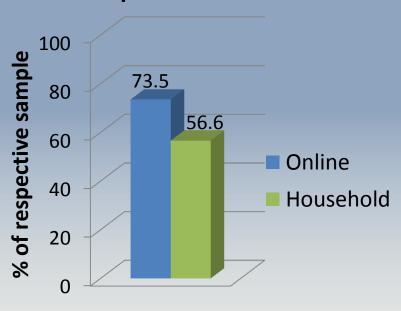
## 2012 KAP Results – Knowledge levels

#### Awareness of 'Climate Change'



Awareness of 'Climate Change'

## Use of "change/variation" in explanation of CC



Use of "change/variation" in explanation of CC





## 2012 KAP Results – Knowledge levels

- Qualitatively, high knowledge levels are evident in how persons use the native language, patois, to describe or label certain events.
  - E.g. mi always remember what mi granny used to say. If yuh gonna live in a place named
     Mountain Spring or Riverside, you better not be surprised when di wata come

Meaning: local names of places were given for a reason that had to do with their specific geology, so one should not build in places that obviously are hazard prone

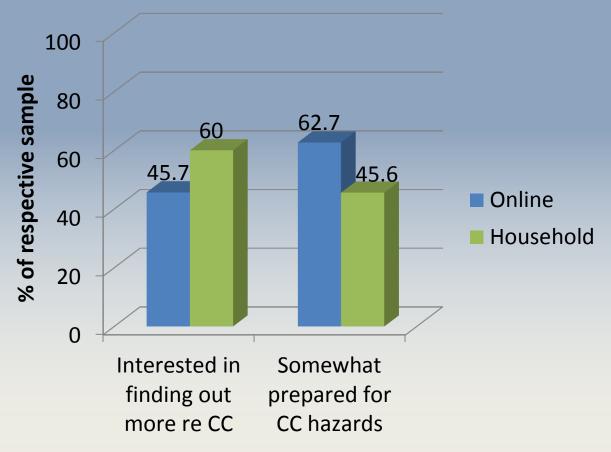
- Folk knowledge that they described as "memory gems" in Patois
  - E.g. "The Hog Dance"

Meaning: observing the behavior of pigs to predict the weather



### 2012 KAP Results – Attitudes

The attitude of many Jamaicans toward climate change seems to be positive





### 2012 KAP Results – Attitudes

- Persons with tertiary and secondary level education were more likely to report that they were somewhat prepared for climate-related hazards compared to those with only primary level education
- Males were more likely to report that they were somewhat prepared for climate-related disaster

## 2012 KAP Results – CC is the Government's Responsibility

"the bigger people dem haffi do more"

- Focus group cultural attitude

- Even in cases where persons indicated that all entities (government, business/industry, community organisations, private citizens, industrialised countries, and so on) should be responsible, there was still a feeling that the government should bear the greatest responsibility
- Focus groups: call for "old time values"
   where people looked out for each other
   more and helped one another in times of
   trouble

# 2012 KAP Results – Interagency Collaboration

### Surveys

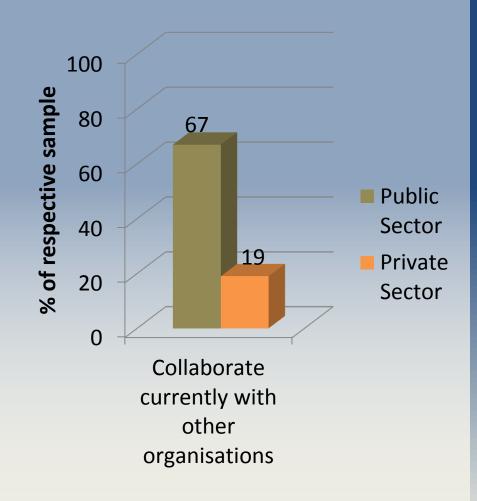
- Some organisations felt they had no role to play given that their modus operandi was not directly connected to the environment or other climate-related matters
- For some who clearly had a role to play, it was felt that they were not adequately prepared to fulfill that role.

### **Focus Groups**

- Clear feeling that their organisations had very important roles to play in climate resilience
- Sectoral groups felt they were taking strong steps to execute their responsibilities and play their role, in spite of challenges and constraints

# 2012 KAP Results – Interagency Collaboration

- Quarter (26.3%) of the organisations indicated that they currently collaborated with other organisations on climate change issues
- Collaborating activities
  - Meetings with other organisations and community groups,
  - Conferences
  - Workshops





## 2012 KAP Results – Actions to Address Climate Change

Waste management & garbage disposal

- Household Sample

- Concern for burning of garbage, blocking of gullies and drains
- Reality: garbage removal services are intermittent and not frequent enough to meet the needs of some communities

# 2012 KAP Results – Adherence to Building Codes

- Large degree of disrespect for the building code
  - Across all focus groups
  - Across all class levels
  - Poor build in no-build zones
  - Issues of decreasing air flow in erected structures
- Cultural 'ideal home' amongst poor persons is not ecofriendly

# 2012 KAP Results – Media Usage for Climate Change

### 2012 KAP Study

- Most effective: television, radio & internet
- Focus group suggestions: use prime time slots, popular personalities, interpersonal communication strategies: performing arts, sports celebrities